

# INTRODUCTION



### **Exceptional,** lots... but never enough



The enormous range of bold mixtures has made Verver Export unique in providing bulbs for public green space for years. Balanced by colour, by flowering period, by sustainability and much more. The possibilities are endless, but they must be selected with some expertise.

The creative team at Verver Export has been putting together exceptional combinations for years. Sometimes a mixture is created around one unique tulip or another bulb, sometimes because of a specific application, but mainly in order to make something beautiful grow and bloom. With more than 120 mixtures in this catalogue there is bound to be something that matches your taste or need!

Be inspired by the images and information. Your regional adviser can help you make the right choice for your planting locations if required.

**Tijmen Verver** 

The inner pages are made of paper. This paper, supplied by UPM, has been awarded the European Union Ecolobal, reg. no. F1/11/1.



### CONTENT

Team Verver Export	04
Inspiration	06
The Happies	08
Mixtures	10
Reportage	26
Activities Verver Export	36
Flowering Schedule	49
Index	50
The Pictographs	51

### **Verver Export**

Find the contact details for your regional manager on our websites or use the contact details below.



### Denmark

Holdens Planteskole A/S Sales/purchases +45 7536 4099 mail@holden.dk www.ververexport.dk

### **02** Sweden

Mölltorps Utemiljö & Handelsträdgård AB Lena Kråklind +46 505 30752 garden@molltorp.com www.ververexport.se

Capsicum AB Jan Hveem +46 70 588 66 65 jan.hveem@gmail.com www.ververexport.se

Visingsöäpplen Janne Petersson +46 70 840 27 80 info@visingsoapplen.com www.ververexport.se



### 03 Norway

Crescente A.S. Hugo de Graaff +47 94856359 hugo@graaff.no www.ververexport.no



### **Czech Republic**

Floravil, s.r.o. Irena Konvalinková +420 736 118 223 info@floravil.cz www.ververexport.cz

Terracottem CZ s.r.o. Martin Vodák +420 777 762 521 info@terracottem.cz www.ververexport.cz Květinové město Miloslav Štěpán +420 773 777 496 info@kvetinovemesto.cz www.ververexport.cz

Ilona Psotová +420 733 589 357 Ilona.psotova@volny.cz www.ververexport.cz

### 05 Slovakia

Línia Trenčín, s.r.o. Vladimír Oravec +421 903 473 278 oravec543@gmail.com www.ververexport.cz

### **Verver Export =** thinking about (public) greenery

### 'Knowledge is power'

Verver Export has its own test site in the Netherlands where bulb mixtures, combinations of perennials and summer (tram) concepts are trialled. If the performance in the Dutch trials is deemed satisfactory by the creative team, the testing programme is expanded further at clients' locations. A different climate, different soil and maintenance can affect the end-result: knowledge = power!



### Bee Wise promotional packs

Verver Export has developed a promotional pack specially for municipalities, parks and associations that want to boost biodiversity. Each pack contains 25 blubs that will increase plant diversity during the summer months and attract various pollinators. You can use these packs to introduce residents, association members and other interested parties to Bee Wise. If you're interested in the promotional packs, please ask your local adviser.



# INSPIRATION

### Mix & Match!



You can plant bulb mixtures anywhere: in the middle of the city, at the entrance to a residential estate, on a roundabout or in the park!

The mono mixtures - i.e. a mixture that consists of a single bulb type - keep it simple but effective. In France bulb mixes are often combined with a planting of biannuals such as Viola, Bellis, Hesperis and much more. Other clients opt for the stars of the range so that the beds are packed with a wide variety of bulb flowers with a long blooming period.

Be inspired by your colleagues.









# THE HAPPIES







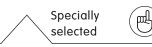












### Mobile bulb gardens

Flowers in containers and bowls have become an essential part of the urban street scene because they provide decorative elements in locations where there is little room for soil planting. All sorts of potential options are possible with spring-flowering bulbs. The only requirement that needs to be taken into account is that the planting must be 'windproof'. Verver Export has put together a number of these combinations that are often also good for insects that are looking for pollen and nectar in early spring.

### 11302 Mixture Verver 'Happy Candy' ®

Springtime in pink!



### 11173 Mixture Verver 'Happy Days' ©

A memento from the good old days...



### 11174 Mixture Verver 'Happy Dreams' ©

Sweet dreams!



### 11176 Mixture Verver 'Happy Enano' ©

Happy, but especially at the end of the season!

### 11247 Mixture Verver 'Happy Feeling' ©

We feel good!



### 11248 Mixture Verver 'Happy Sky'®

Pretty pink accents!



### 11504 Mixture Verver 'Happy Sunny Love' ®

Let the sun shine!





### Less paving, more greenery!





With bold mixtures you can ensure that the green space in your village, town, city or park always stands out. After all, they bring the first colour to public green spaces. You can opt for very early colour, or for a long spring filled with flowers. Anything is possible, and you can find it in Verver Export's range.

### Jacqueline van der Kloet



Take a look behind the scenes

### On the 'secret' of Verver Export mixtures

Verver Export excels in offering many different mixtures for use public and semi-public green spaces. This makes it easy for customers to choose something that suits their village, town or park. It's always a challenging puzzle to put these mixtures together because there are a huge amount of spring bulbs and so the possibilities are endless. Concepts such as 'sequence of flowering times', 'height variations' and 'matching shapes and colours' are used as a guide. With this as the basis, we can create lots of different moods, from sweet and romantic to refreshing and exuberant as well as multi-coloured classic styles to more modern and minimalist.

Spring bulbs, both early and late-flowering varieties, are the most important ingredient of these mixtures. And to make them completely perfect, Verver Export also recommends additional spring planting in the form of seasonal flowers such as violets, wallflowers and forget-me-nots. These complete the picture and make sure that every Verver mixture dazzles. They will flower for weeks in an ever-changing and surprising way.

LIKE BREAKING THE RULES AND DOING YOUR OWN THING? Then you can find lots to spark your imagination in this catalogue! Be inspired.



11000	Classic Botanical Crocus mixture Verver 'Limmen' ©	This mix flowers earlier than the Crocus grandiflora. Sometimes it flowers when snow is on the ground. Take particular notice of the height, it remains modestly sized at just 5 cm.	
11001	Botanical Crocus mixture Verver 'Nature'®	A very interesting invention! A mix of very hardy crocuses, ideal for naturalising. Plant them in mass in your lawns. Very early-flowering.	▲s 🛱 🙀 🌣 🏍 🕭
11002	Classic Crocus grandiflora mixture Verver 'Heiloo' ©	Take your locals by surprise. Plant in lawns during the autumn and you will have a carpet of flowers come the spring. If you leave your plants to mature for 6 weeks after they have flowered, you will get the same results the following year. Therefore it's a great investment!	
11228	Crocus grandiflora mixture Verver 'Early Glow' ©	A pretty Crocus mix where we have chosen a combination of yellow and white. An early and, of course, a very long-lasting bloomer.	<b>▲</b> 🛱 🕊 🌣 🕭 🕭
11003	Crocus grandiflora mixture Verver 'Océanique' ®	The same concept as with the traditional 'Heiloo' mix, but in blue and white. Extremely beautiful!	1.
11120	Very early flowering mixture Verver 'Borkum' ©	The 'Borkum' mix is not particularly understated. Quite the opposite in fact. The contrast between the orange and the blue is formidable and will be seen from afar! A major plus point is that we come and do the planting for you!	
11004	Very early flowering mixture	An early-flowering mix of crocuses and tulips that flower together. First you will witness the arrival of the crocuses with the tulips joining them after. Although intended for use in lawns, you can also plant them in beds or under trees.	
11006	Very early flowering mixture Verver 'Ameland' ®	With 'Ameland', first you will see a white snow-like carpet appear. Then, the small red tulip will come to keep it company.	



















	Very early flowering mixture	The same concept as with the 'Texel' mix, but in blue and red. What's	
11005	Verver 'Vlieland' ©	more, you can leave these two mixes where they are.	
	Very early flowering mixture	Lovely bright colours combined in one mixture. The result is superb.	
11007	Verver 'Terschelling' ®	Crocus flowers long because of the cool temperatures in early spring. As an encore, a beautiful red-yellow tulip providing you with ease 2 months of flowers.	
11008	Grape hyacinth mixture Verver 'Cinq Mousquetaires' ©	Why not select this pretty mix that you can plant in tubs, among your tulips or as a border for a bed of tulips or narcissi? The blue contrasts sharply with the other colours.	ſı ſ
11009	<sup>Mixture</sup> Verver 'Phares Atlantiques' <sup>©</sup>	If you are planning to create blue strips using Muscari, then why not use the 'Phares Atlantiques' composition? The yellow and white of the small Narcissus break the monotony of the Muscari. It can also be used in your lawns.	ſ⊾∰₩₽₽ <b>≫₽</b>
11147	Very early flowering mixture <b>Verver</b> 'Xanthic Stars' <sup>©</sup>	At the start of spring, this marvellous mix of Tulipa kaufmanniana in yellow, orange and red tones will liven up the shaded areas of your town's squares year after year. Suitable for naturalising, possibly between ground cover.	<b>▲</b> 🕅 🖓 🗸 💥 🏵
	Mixture with hyacinths, narcissi and tulips	A cheerful, fresh mixture of hyacinths, tulips, Narcissus with a white	
11578	Verver 'Pink Glow' ®	carpet of Anemone blanda. Tulipa 'Chato' plays a major part in this mixture for its filled flower and beautiful colour.	
11149	Hyacinth mixture Verver 'Caprices de Mars' ©	A pleasant ensemble of every shade of hyacinth.	
11515	Mixture with long flowering time Verver 'Mescheder Frühlingszauber' ©	Photographed in the early stages of flowering. But this mixture remains flowering in blue and white tones until early May. In the city colours of Meschede (DE).	













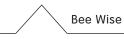


11365	Mixture with hyacinths and tulips Verver 'Dark Treasure' ©	A highly specific combination of colours in which dark hyacinth plays a key role. It will sparkle, even in the shade! For the basic plantation, we recommend red daisies.	
11684	Mid season mixture Verver 'Easter Joy' ©	Elegant tulips, in various shades, dance above a yellow blanket of Narcissus. The yellow fritillary towers regally above the mass of flowers.	
11122	Mixture with hyacinths and tulips Verver 'Londres' ©	A mix of tulips and hyacinths. Experience the hyacinths first with the tulips joining them a little later. Enjoy between 5 and 6 weeks of blooms. In addition, the combination of shades is very beautiful. Create a background of white, pink or blue tones.	
11151	Mixture with hyacinths and tulips Verver 'Parfum des Vosges' ©	Three different tulips and three coloured hyacinths make this a very cheerful composition. The deliciously scented hyacinths flower first and are followed by the tulips meaning that you will have beautiful blooms for 4 to 5 weeks.	
11152	Mixture with hyacinths and tulips Verver 'Ville de Blanquefort' ®	The basis for this mixture is fragrant hyacinths. These profusely flowering varieties open the show, soon followed by white tulips. Enjoy this mixture for 4 to 5 weeks.	
11561	Mixture with hyacinths, narcissi and tulips	As apricot as this you rarely see plant combinations! Good combinations possible with Viola and Bellis as under planting.	









### Attractive scent

Although insects do not have a nose, they often have a very good sense of smell. They do that with their antennae, which are packed with cells that detect scents. This enables insects to know a lot about their environment. Insects such as bees and butterflies are important pollinators. They fly from flower to flower and thereby spread pollen. Many flowers such as hyacinths attract pollinators with their distinctive fragrance. So when you plant mixtures with hyacinths, you're also doing your bit for the bees!





11216	Mixture with hyacinths, narcissi and tulips Verver 'Ville de Bourges' ®	A subtle yet successful combination where red tulips and hyacinths frolic among yellow narcissi and pink hyacinths.		ALL CONSTRUCTION
11685	Tulip, narcissi and Fritillaria mixture Verver 'Perfect Green Harmony' ©	These fresh spring colours are in perfect harmony with the green environment. A simple but effective combination: suitable with a biennial plant cover such as Erysimum 'Yellow Bird' here or between perennials.	<b>↑</b> <sup>35</sup> <b>↑</b> <sub>30</sub> (¥,) (4,8)(4,8) (4,8)) (4,8) (4,8) (4,8) (4,8)) (4,8) (4,8)) (4,8)) (4,8) (4,8))(4,8))(4,	ATHONE CO
	Narcissi mixture	You will get to know the complete range of Narcissus cyclamineus. They are not too tall, have prolific flowers and, above all, are very		
11014	Verver 'Trio Ciclo'®	pretty! We have put them all together in a little mix. I would say that it is particularly well-suited to window boxes.		
	Narcissi mixture	An interesting mix of all sorts of Narcissus. A flower spectacular.		
11015	Verver 'Scala' ©			×
	Mixture with narcissi and tulips	This mixture has two flowering seasons with tulips. In both seasons the color orange is remarkable present. Good to combine with a		
11580	Verver 'Orange Touch' ®	A mix that enables you to show the public that an interesting diversity can be found among decasplit type narcissi. You will find		
	Narcissi mixture			
11018	Verver 'Couronnes Magiques' ®	yourself among pretty colours and shapes. Highly recommended!		
	Mixture with hyacinths and narcissi	A fantastic mixture with 4 different hyacinths and 4 narcissi. Colour scheme white, yellow and blue, but in very different shades.	<b>1</b> .35 ♥ ↓ ♥	RECOM
11581	Verver 'Blue Frost' ©	scheme white, yenow and blue, but in very different shades.		HO A
	Narcissi mixture <b>Verver</b>	This composition of double narcissi offers a springtime mix with much allure. Huge flowers, generously adorned with petals in an	▲ 1000 70 30 0 L.E.	
11017	'Double Fountain' ©	interesting pallet of colours. Extremely beautiful!		













11124	Mixture with multi flowering varieties Verver 'Victory' <sup>©</sup>	These are the shades that I especially like. Bright red, bright orange and salmon. Short, early-flowering and lots of little flowers. Why not plant them in all of your town's window boxes?	<b>▲</b> 20 🙀 💖 🗐 🕬 🖨 🔅	
	Mid season mixture	Surprising combinations of huge hyacinth flowers and the delicate		
11608	Verver 'Passion' ®	but rich flowering Tulipa turkestanica.		
	Mixture with tulips and narcissi	The tulip's richly double-flowered red flowers stand like a bowl on a	125 \\\\\\\\\\\\\\\\\\\\\\\\\\\\\\\\\\\\	
11697	Verver 'Red Bowl' ®	carpet of yellow narcissi. Simple but effective.		
11595	Mixture with tulips and narcissi Verver 'Ville de Bourg-en-Bresse' ©	A beautiful blend of white and yellow narcissi in combination with pink and very dark purple tulips. Nice to combine with an underplanting of yellow violets and pink forget-me-nots.		
	Mixture with tulips and narcissi	A mixture of three tulips and one narcissus. An attractive mixture for combining with an underplanting of biannuals. The eye is drawn by the enormous flowers of Tulipa 'Monte Orange'.		
11698	Verver 'Orange Bowl' ®			
	Tulip mixture	As the name says: a simple treat. This time for the eyes. A daring		
11686	Verver 'Simple Treat' ®	colour combination on paper that is really beautiful in reality!		
	Early flowering mixture	At the start of spring you will have a collection of tulips in three shades: orange, yellow and white. With their large heads they make their presence known. I recommend that you plant them against a purple or blue background. However, you can also plant them tone on tone.		
11027	Verver 'Ville d'Auxerre' ®			
	Early flowering mixture	As early-flowering as the 'Auxerre', it flowers at the start of the season. The yellow and white colours of the four varieties chosen are always		
11028	Verver 'Provençale' ©	Prevention of the four varieties chosen are always perfectly mixed. Feel free to surround it with blue or white hyacinths, but choose a background of yellow, white and orange tones.		














11687	Tulip and Fritillaria mixture Verver 'Haute Montagne' ©	Beautiful colour combination of tulips with the beautiful flowering accent of Fritillaria persica 'Ivory Bells'. Combine this bulb mixture with a plant cover of pink and purple violets or even with an accent of rose-red Bellis.	<b>▲</b> <sup>35</sup> <b>▲</b> <sup>30</sup> (1) (1) (1) (1) (1) (1) (1) (1)	LE CONTRACTOR
11583	Tulip mixture Verver 'Flaming Premnitz'®	Five very beautiful tulips combined in one mixture? Too much competition or do they lose their individual beauty? No. On the contrary: there's no better way!		
	Early flowering mixture	Shimmering orange shades go perfectly with pale yellow as the 'Ville de Riom' shows. A crowned mix of laurels that has been very popular		
11154	Verver 'Ville de Riom' ®	de Riom' shows. A crowned mix of laurels that has been very popular for a number of years now. The key to its success is its big flowers in a combination of wonderful colours.		
11546	Tulip, narcissi and Fritillaria mixture Verver 'Amazing Angélique' ®	A special mixture made with Tulipa 'Orange Angélique'. Beautiful large tulip flowers that are highlighted by white accents of Narcissus. Fritillaria 'Rubra' (not shown clearly in the picture) completes the beautiful floral display.		*
11385	Colourful spring mixture Verver 'Spielzeugstadt Sonneberg' ©	A fusion of the colours of childhood! It's not by chance that this blend takes the name of the town of Sonneberg, Teddy bears and other children's toys are made in Sonneberg (DE). Produces plenty of flowers	<ul> <li>▲ 5 ♥ 1 ♥ 1 ♥ 1 ♥ 1 ♥ 1 ♥ 1 ♥ 1 ♥ 1 ♥ 1 ♥</li></ul>	ATHONA C
	Mixture with tulips and narcissi	Rich mixture! This mixture contains double daffodils and double		
11218	Verver 'Ville d'Orchies' ©	tulips. It is specially composed for the city of Orchies (FR).		
	Tulip mixture	Some combinations do not look good on paper. But nature has an		
11609	Verver 'Strong Bond' ©	infinite capacity to surprise and connect!		
11033	Mixture with early flowering tulips Verver 'Gaité Printanier' ©	A very cheerful mix of rather bright shades. It will flower from the first week of April. The stems stay relatively short, approx. 30cm. The mix is recommended for its variety of bright colours early in the season before the triumph tulips flower.		










	Mixture with tulips and narcissi	A number of star performers amongst the tulips brought together in one mixture with Narcissus 'Geranium' as a white accent. An example of how different flower shapes combine together beautifully.	
11702	Verver 'Géraldine' ©		
	Mixture with hyacinths, narcissi and tulips	Hyacinthus 'Woodstock' is one of the first in this mixture to show colour. Soon after everything revolves around tulip 'Neper'. A	<b>▲</b> 35 [5/2] [
11589	Verver 'Shooting Stars' ®	colourful combination that also works well with an underplanting of Bellis or Myosotis	
11037	Tulip mixture Verver 'Sorbet	It was while eating a red fruit sorbet that the idea for this mix came to me! An ensemble of colours worthy of its name. All of the varieties are the same height and flower at the same time. Not forgetting its	
	de Fruits Rouges' ©	fine appearance of course.	
	Tulip mixture	Make your spring time bed into a real spectacle with this mix. Not only a combination of several colours, but also of several shapes of	
11264	Verver 'Spectacle de Couleurs' ®	flowers. Multicoloured, but harmonious nonetheless!	
	Mid season mixture	A combination with Iris bucharica, tulips, Narcissus and Fritillaria. With the sun it looks like your planting gives light. The combination	
11506	Verver 'Orange Oracle' ©	of yellow Viola reinforces this effect.	<b>⊥-50</b> (Ym) (Yv) (¥¥) (¥ <i>*</i> ) (₩
	Mixture with long flowering time	A mixture of small grape hyacinths and long-stemmed tulip 'Ballerina'. With nice details by adding hyacinth and Leucojum. Can	<b>▲</b> 20 <b>▲</b> 35 ( ) () () () () () () () () () () () ()
11594	Verver 'Blühendes Heddesheim' ®	also be planted mechanically under grass.	







### **Powerful mixtures**

Tulips and daffodils are by far the most important spring-flowering bulbs. They form the basis for many bulb mixtures. When many plants awaken again in the spring, these powerful mixtures can create a spring festival. Use vivid colour combinations that you might not be so inclined to use later in the season when there is more colour in public green spaces.



"We are delighted that we have been recognised for our quality, diversity and commitment!"

### Shower of gold medals for Verver Export





Almost 1 million bulbs from Verver Export were on display at BUGA (Bundesgartenschau) in Heilbronn (Germany) in spring 2019. During the 'Olympic Games for Gardeners' Verver Export won more than 20 gold medals for its wide range of tulips, daffodils and many other bulb crops.

The Summer Island and the Rose Garden were a unique sea of flowers, and the flowering strips on the hills that were mechanically planted by Verver Export were a real eyecatcher and a popular photo opportunity. Tijmen Verver also supported the gardening show in the community: sponsored bulbs were used by the residents of Heilbronn in the intercultural garden and by the European mini-gardeners.






One special award was the Grand Gold Medal from the Deutschen-Bundesgartenschau-Gesellschaft (DBG) for a "high quality and varied range of bulbs" and the top prize from the Ministry of the Environment, Agriculture, Nature and Consumer Protection of North Rhine-Westphalia for a "broad, varied, insect-friendly range of bulbs". This fits with the new 'Naturally Special' wilderness catalogue, which also contains mixtures that have a particularly long flowering period and together with flower seeds provide a source food for insects throughout the year.



11699	Mid season mixture	A great combination of yellow and purple accents. The large flowers of Tulipa 'Fringed Elegance' steal the show.		
	Verver 'Singer' <sup>©</sup>			
	Mixture with tulips, hyacinths and Muscari	A lovely colourful tulip mixture topped with Muscari and a hyacinth.	▲ <b>▲ 35</b> 100 70 35 100	
11584	Verver 'Spring Fair' ©	Colourful but surprising.		
	Mid season mixture	Soft pastel tones that make it very special. A wide variety of flower		
11349	Verver 'So Special' ®	shapes that attract plenty of attention. Base planting of Hesperis and yellow pansies would complete this mix perfectly!		
	Mid season mixture	A powerful mix with many very cheerful shades of yellow accentuated		
11156	Verver 'Ville de Toulon' $^{\circ}$	with orange. A huge impact thanks to the colour combinations and the structure: created in levels with dwarf and tall tulips, small and large narcissi and the extremely imposing Fritillaria imperialis.	<b>1</b> (₩) (₩) (₩) (₩) (₩) (₩)	
	Mid season mixture	Lovely warm shades with a striking contrast between the fragile		
11631	Verver 'Ville de Belfort' ©	flowers of Narcissus 'Baby Boomer' and the big flowers of the crown imperial.		
	Tulip and narcissi mixture	A huge variety of flower shapes comprising mainly of botanical tulips		
11265	Verver 'Harmony' ©	and narcissi. Plant densely and your results will be dazzling!		
	Tulip mixture	A spectacular mix. The background of yellow tulips emphasises the orange of the simple tulip. Then there is a little bit of purple to		
11039	Verver 'Ville de Malakoff' ®	contrast with the other shades. The heights vary. This mix is hardly understated and attracts attention!		
	Tulip, narcissi and Muscari mixture	A mixture of real classics from the flower bulb world. Many yellow		
11587	Verver 'Cheappuccino' ®	with a pinkish-red accent from Tulipa 'Jimmy' and the blue of forget-me-nots. Suitable for multi-year flowering.	(°, <sup>35</sup> ) <b>₩</b> 🔆	













11611	Tulip mixture Verver 'Soft Dreams' ©	A flower bed full of pearls after planting this mixture. Full, big flowers empowered by the combination of apricot and lilac colours.	
11505	Mixture with long flowering time Verver 'Hello Yellow and Blue' <sup>©</sup>	The demand for harder colour combinations rises. Therefore we introduce this new yellow-blue combination. Perhaps coincidentally your city colors?	<b>1</b> ₀0 <b>1</b> ₅35 <b>1</b> ₅70 <sup>1</sup> √1 <sub>11</sub> <sup>1</sup> √1 <sub>1</sub> <sup>1</sup> √2 <sup>1</sup> √2 <sup>1</sup> √2
	Mixture with double Murillo-tulips	The most well-known of all the mixes. And a real asset to us here at Verver Export. There is no need for worry if this mix has been	
11047	Verver 'Premix Murillo' ®	properly prepared. This mix has been particularly well-conceived by our house: more than 12 double varieties are included.	
	Tulip mixture	Seven different tulips: not only in colour but also in form. The purple colour hangs the entire flowering period as a mist through the	
11585	Verver 'Purple Haze' ®	planting. If you want to strengthen it, there are many kinds of Viola available in this color scheme.	
	Mixture with hyacinths, narcissi and tulips	A mixture of nine different tulips, all in shades of white, pink and	
11700	Verver 'Gloria' ©	purple. Hyacinths 'Fondant' and 'Miss Saigon' support the pink and purple. Narcissus 'Thalia' provides a fresh white glow.	
	Mid season mixture	Perhaps the finest looking of all our mixes. On short stems with	
11048	Verver 'Royal' ©	single flowers. All varieties have a purple flame. The dominant colour is orange, Don't put biennials that are too tall alongside them. Instead, use a background of orange-centred purple Viola cornutas.	
	Tulip, narcissi and Fritillaria mixture	Spring at its best. Pretty shapes and colours in perfect harmony in a single mix. As the photo shows, it can be perfectly combined with	
11514	Verver 'Isabelle' ®	white Myosotis and daisies.	
	Two coloured mixture	A mix that is already often planted in France, but which is always sold as separate varieties. Two varieties of triumph, therefore with single	ALCONG
11058	Verver 'Parmentier' ©	as separate varieties. Iwo varieties of triumph, therefore with single flowers. One is light pink, the other is purple. Ideal for putting with a cherry tree that flowers in April.	













110/0	Flamed mixture	For the 'wow' factor, plant this lively mix on your roundabouts, town entrances etc. Hardly understated, that's all we will say ! What's		
11060	Verver 'Topaz' ©	more, you can expect an exceptional performance in terms of rigidity and flowering period.		
	Mixture with long flowering time	A mixture with up to 15 different varieties in five different types of flower bulbs. A spectacle that always happens in April and May.		
11558	Verver 'Norre Katt' ©	Brightens shadowy backgrounds in your park.		
	Tulip and Camassia mixture	This mixture lives up to its name: very elegant due to the colour		
11634	Verver 'Eleganza' ©	combination and the lily-flowering tulips. The flowering period ends with the sky-blue colour of Camassia.		, N
	Rich mixture	Fresh mixture in which the Fritillaria persica puts a clear emphasis on		
11368	Verver 'Mondorf-les-Bains' ©	color and shape. A mixture of various special tulips and daffodils. With a significant lead for Tulipa 'Akebono'.		
	Mid season mixture	Vibrant mix through the various shades of yellow. Red accents award this combination with more intensity. The Narcissus 'Pipit' gives this		RECOMM
11523	Verver 'Saint Georges' ®	this combination with more intensity. The Narcissus Pipit gives this mixture by its colour changes a very special touch.		HOLA C
	Mixture with tulips and narcissi	Don't forget to add a yellow doronic and red daisies to make this		
11236	Verver 'Reflections' ©	ensemble perfect!		•
	Tulip mixture	A cheerful mix of various groups of tulips. With an under planting of white Viola or Myosotis you can make no mistakes!	<b>↑</b> <sup>35</sup> 50	RECOMM
11513	Verver 'Love Me Tender' ®	white viola or myosous you can make no mistakes:		AT OF
	Lush flowering mixture	Like fire and ice – strong colours (lots of red) combined with lots of white. From finely detailed flowers such as white grape hyacinths to	<b>▲</b> 20 <b>▲</b> 35 <b>▲</b> 80 <b>♦</b> 1	ALCOM N
11551	Verver 'Fire and Ice' $^\circ$	large tulips. Flowering from mid to late spring with Camassia at the end of the flowering season.		HOLE














11162	Lush flowering mixture Verver 'Ville du Neubourg' <sup>©</sup>	A real floral festival in white and yellow. This mix has already proved itself in previous years and this is why we whole-heartedly recommend 'Le Neubourg'. A multitude of different shaped flowers making your spring beds, pots and containers sensational.	
11163	Strong mixture Verver 'Copains de Jo Jo' ©	A bright mix of four different tulips in pure red and yellow tones, complimented by tiny little pansies. These tulips are the same height and flower at exactly the same time. An abundance of flowers, consistent quality. In short, one of our best mixes.	<b>▲</b> ,,,,,,,,,,,,,,,,,,,,,,,,,,,,,,,,,,,,
11386	Mid season mixture Verver 'Klenzepark Ingolstadt' ©	'Klenzepark Ingolstadt' has three different levels. The narcissi provide an accent of white beneath the reddish-orange cover of the tulips, while the imperial fritillary tops it all off.	
	Mixture with tulips and Fritillaria	A Keukenhof (NL) mix created by the Dutch landscape gardener Jacqueline van der Kloet. For a very cheerful flower bed of orangey-red	<b>▲35</b>
11208	Verver 'Jacqueline' ®	tones prettily accentuated by a purple tulip and the Fritillaria persica.	
11062	Two coloured mixture Verver 'Ville de Beauvais' ©	A magnificent red and white collection with a bright red tulip, a white tulip striped with the same colour red and an extra small white tulip beneath for added decoration. If you want to create a background, add a white Viola cornuta.	
11267	Mixture with tulips and narcissi Verver 'Prima Ille-et-Vilaine' ©	The white springtime glow sparkles with a touch of red here and there. You can plant it sparsely or densely, both options are possible. Highly recommended.	<ul> <li>★</li> <li>★</li></ul>
11064	Mid season mixture Verver ''Ville de Joinville' ©	A simple looking composition of four different tulips. But been a success in the catalog for many years! In yellow-orange-red hues, but with different flower shapes so that the tension is pulled pretty.	
	Mixture with triumph tulips	There is no other mix with so many varieties: more than 15. However,	
11065	Verver 'Tuti Fruti' ©	we cannot mix just any old thing. The colours, heights and flowering periods have to be respected. Otherwise, there will be too many variations. Always spectacularly great to look at.	











### Let's get together!

We try to keep you as informed as possible about everything that is happening at Verver Export and products through our catalogues, newsletters, press releases and social media. But it's still great to introduce you to our novelties and product ranges in person in your area. That is why we attended many seminars, but also have our own stand at important events/trade fairs in your country.









### Events & trade fairs in 2020

Come and discover our products and meet the Verver Export sales team at one of our flower festivals or at important exhibitions in your country. There we will be showing 'live' what our products can do for your (public) green space. Take our 'bag to the future' with information material home with you.

Know where to meet us? Check out our website on the events page.

### Keukenhof - 'World of Colours'

Every year the world's largest flower bulb garden opens its doors in the Netherlands for 8 weeks: the Keukenhof. From the 3rd week of March until the 1st week of May you can view the Verver Export entry [number 84 map Keukenhof] in Lisse (Netherlands).





SE












DK





	Tulip mixture	Nine different tulips that offer an exceptional colour combination.			
11701	Verver 'Bright Blossom' ®	Not just a jumble - 'Bright Blossom' is based on careful choices. Great for real tulip lovers.		NEW	
	Mid season mixture	Highly recommended for several years, this is a mix to be reckoned			
11069	Verver 'Lexion' $^{\circ}$	with! Large pink and cream coloured flowers, with several dark marks for contrast. Combine it with a background in purple tones. Note that the colours vary enormously during the flowering periods. Essential!			
	Mid season mixture	A mix of beautiful 'loners' from the catalogue. Special colours with remarkable details now combined in this spectacular mixture.			
11612	Verver 'Magic Sensation' ®		<b>↑</b> <sup>35</sup> <b>↑</b> 90 ♥ <sup>1</sup> <sup>V</sup> ♥ <sup>1</sup> <sup>V</sup> ♥ <sup>25</sup>		
	Flamed mixture	You want to create a spectacle? Go on then! The shades really stand			
11070	Verver 'Fête de la Reine' ®	out, you can see them from 10km away ! The different orange tones meet and explode like a firework. They grow to 50cm tall, but stand perfectly. Stay with the orange theme for the accompanying plants.			
	Mid season mixture	In a word, splendid! A perfect combination of different tulips,	<b>▲</b> 20 <b>▲</b> 90 <b>↓</b> 10 <b>↓</b> 10 <b></b>	RECOMM	
11239	Verver 'Bavaria' ®	narcissi and fritillaries. Bravo Chaville (FR)!! Don't forget the red wallflowers!		(THOTA OF	
	Mixture with tulips and narcissi	Bask in compliments when you present this creation to the public.			
11071	Verver 'Cécaréa' ®	Bring out these soft tones on a blue monochrome, preferably with pansies. My compliments to the person who created it as it brings me immense pleasure.			
	Two coloured mixture	A truly beautiful creation in white and purple. Three varieties that			
11130	Verver 'Violet Sky' ©	flower at the same height and the same time. Ideal for combining with a white and blue Myosotis alpestris (Alpine Forget-me-not).			
	Subtle mixture	Ardour, passion what could be more flamboyant? Using 'Guilherand-Granges' in your flower beds will create the ideal spot		ALCOMMAN	
11562	'Guilherand-Granges' ®	for wedding photographs, so plant this mix next to the town hall. Truly stunning and unique!		HO IN OF	














11703	Tulip and narcissi mixture Verver 'Suave' ©	Four tulips and a narcissus, whereby T. 'La Belle Epoque' definitely plays the starring role. And the cup colour of N. 'Bell Song' combines beautifully with the star of the show.	
11268	Tulip and narcissi mixture Verver 'Fringed Pastel' ©	Subtle composition by combining elegant flowers in cream white. The Iris bucharica plays an important role at the beginning of the flowering season as a "filler".	
11269	Lilyflowering tulip mixture Verver 'Quilts' ®	A very expressive mix in red and white tones. Very majestic particularly due to the extremely lively lily flowered tulips. Great combined with a white background of biennials.	<b>▲</b> 35 50 ₩ ₩ ₩ ₩ ₩ ₩ ₩ ₩ ₩ ₩
11240	Tulip and narcissi mixture Verver 'Pink Snowflakes' ©	Simple yet magnificent. Its surroundings must also be kept simple: white, but with different plants. There are so many possibilities for this pink accented snow-white carpet.	
11635	Tulip and narcissi mixture Verver 'Parviri' ©	All good things come late. A blend that creates a fantastic show in late spring. Many flaming flowers such as parrot and viridiflora tulips. You won't know where to look first!	
11653	Lilyflowering tulip mixture Verver 'Lily Treat' ®	Lily-flowered tulips remain popular, partly because they are still blooming at the end of the spring. Good for use in a perennials border, but equally attractive as a mixture in a changing bed.	
11511	Tulip and narcissi mixture Verver 'Caroline' ©	A subtle blend of white, cream, pink and violet. The 'Bellicia' tulip plays the starring role in this mix. Base planting that also combines violet, white, red and cream tones will give your flowerbed an even bigger effect!	
11345	Subtle mixture Verver 'Amabile' ®	A mix noted in particular for the extremely early flowering of its Fritillaria Rascal. Bring a romantic touch to your planting by adding white Myosotis. The grape hyacinths will look like they are floating on a white cushion.	











### Interesting fact

٣J

### Chameleon

The 'Cartouche' tulip plays an important role in the Verver 'Touche Douceur' mixture. This double late tulip is the product of a cross between T. 'Amethyst' (mother) and T. 'Monte Carlo' (father). It was officially registered in 2007 by Vertuco, an important tulip breeding group in the Netherlands. The nice thing about 'Cartouche' is that it's a bit of a chameleon. It starts strongly white with a red edge, whereby the red edge increasingly lightens towards pink as the flower ripens.



	Tulip, narcissi and Fritillaria mixture	A surprising combination of white, yellow, pink and purple. Not the first thing on your mind. Want fewer flower bulbs per meter? With مع المكتر الم			
11512  11690	Verver 'Nina's Traum' ®	first thing on your mind. Want tewer hower builds per meters with Viola or Bellis it is easy to create a calm surface.			
	Tulip, narcissi and Fritillaria mixture Verver 'Touche Douceur' ©	A sleek black and white combination with a soft touch of pink-red from tulip 'Cartouche'. This combination works alone, but also with an underplanting of white with a hint of pink from Viola, Bellis or Myosotis.	<b>↑</b> 35 <b>↑</b> 30 ♥ <b>1</b> <sup>30</sup> ♥ <b>1</b> <sup>30</sup>	ALCONTRACT ALLONG	
	Stuffed mixture	A beautifully romantic mix of double tulips in a monochrome of very		RECOM	
11214	Verver 'Double Joy' $^\circ$	subtle colours going from white to pink to purple. You can achieve a beautiful combination with different biennials of the same tone.		ATH OTA	
	Tulip mixture	This example is somewhat regimented, therefore plant it a little more			
11242	Verver 'Europa' ©	informally in your own bed. Despite this, the combination is still very successful. Different tones of purple and pink enjoy the spring together.			
	Tulip and Anemone mixture	A colour combination the looks surprising on paper, but is very			
11704	Verver 'Jasperina' ©	eye-catching in practice. Also attractive with biannual underplanting in yellow, white or even blue, e.g. Viola.			
	Tulip, narcissi and Fritillaria mixture	Tulips determine the entire spring, the effect of this mixture.	<b>1</b> ,35 <b>1</b> ,50 <b>1</b> ,90 <b>1 1 1 1 1 1 1 1 1 1</b>	RECOM	
11564	Verver 'Dear Mother' ©	Narcissus 'Geranium' is the cheerful flower for variety. And as cream puff a few Fritillaria imperialis for the effect.			













11213	Tulip mixture Verver 'Stars' ©	With the edges fringed with these varieties, this mix will take a leading role in your plantation. In addition, you will really notice its colour thanks to the combination of white and red.			
11633	Subtle mixture Verver 'Sweet Pink' ©	Combinations in pink tones remain popular in our mixture range. 'Sweet Pink' has a few accent shades of pink in the tulips and hyacinths, but the green colour of 'Ivory Bells' gives its own character to this mixture.			
11090	Soft mixture Verver 'Pink Mist' ®	A beautiful soft pink cloud! The tulips have different shapes, but pink is the predominant colour. Try a mixture of pink and silver oak Myosotis as basic planting.	<b>1</b> 50 (\$\$) (\$\$) (\$\$) (\$\$)		
11509	Tulip and narcissi mixture Verver 'Brown Sugar' ®	Yellow combined with a wide range of red hues. One Narcissus to bring it in a yellow base and furthermore one big party.			
11087	Stuffed mixture Verver 'Ville de Vélizy' ©	Do exactly what the creator of this mix has done. Plant it against a background of very light blue pansies. Experience the pretty contrast of shades. Don't plant just a few. Absolutely not, plant at least 250 bulbs in a bed.			
11131	Surprise mixture Verver 'Double Fantasy'®	A totally successful combination of three varieties. Above all, the shades go really well together. Follow their example by planting this mix in a bed of white Myosotis alpestris (Alpine Forget-me-not).			
11691	Tulip and narcissi mixture Verver 'Killing me Softly' ©	A breath of fresh air with wonderful colours. This mixture will refresh every boring corner of your town or village. Combining with ground cover is recommended. Think of a combination that is just as colourful as the flower bulbs.			
11292	<sup>Tulip mixture</sup> Verver 'Prélude' ©	A perfect marriage of colours achieved solely with tulips! An excellent mixture to combine with all sorts of biennials.	<b>▲</b> <sup>35</sup> ¥̃≣ ¥̃ <b>v \$</b> <sup>26</sup> <b>\$</b> <sup>35</sup> <b>\$</b>		



169















11350	Surprise mixture	A very colourful spectacle. Long bloom courtesy of the different types of tulip and daffodil used and, crowning this magnificent mixture,			
	Verver 'Stockholm' ®	the Fritillaria imperialis.			
	Mixture with tulips and Fritillaria	We cannot make our mixtures more cheerful. Delightfully dazzling			
11632	Verver 'Pleasure' ©	colours that work surprisingly well together. In our photo the effect of the wide variety of colours is even more pronounced due to the underplanting.			
	Tulip, narcissi and Fritillaria mixture	This mixture was created by a customer South-West of Paris (FR). Because of the strong white accents, it's almost luminous on a dark			
11615	Verver 'Eric's Creation' ®	day.			
11172	Mixture with mid to late flowering time	An exceptional mix that many of our clients have seen before. In terms of flower shape and colour, this mix is very easy on the eye.	<b>▲ 25 ▲ 20 ▲ 100</b>		
	Verver 'Ville de Billy-Berclau' ®	You must plant it in a bed of mixed Myosotis. Highly recommended!			
	Tulip and narcissi mixture	Very gently yet spectacular. A border planting of mixed pansies	<b>▲</b> 35 <b>★</b> 35 <b>★</b> 10 <b>★</b> 10 <b></b>		
11293	Verver 'Lali' ©	makes this mixture more smoothly. The tulip 'Bellicia' is very well represented.			
	Mixture with mid to late flowering time	A mixture that contains some very beautiful flower bulbs. Among others Tulipa 'Bellicia', Fritillaria raddeana and Anemone 'Sylphide':			
11639	Verver 'Ville de Rochefort-sur-Mer' ®	they each add plenty of character to this mixture.			





Colour is emotion



### Feminine

Colours play a major role in the feeling that something gives us. Colour associations are created by culture, fashion, experience, personal preference and perception, amongst other things. Human memory is prompted by visual stimuli, and colour is one of them. The combination of purple, pink and white is commonly considered a feminine combination, and is used a lot by landscape designers. The harmonious effect is achieved by remaining within one colour family and using it in various shades. White is a neutral colour that plays the 'lightening' role in this colour combination.





11692	Mixture with mid to late flowering time Verver 'Black and White Towers' ®	A late flowering mixture in which the two Fritillaria persicas play the leading role. Along with the other bulbs in the mixture they create a fantastic spectacle until late spring.		
11334	Verver 'Flamengo' ©	tulips, hyacinths, narcissi and Bellevalia. And like the cherry on top of the cake, the Camassia will provide a little hint of blue at the end of the season!		
	Mixture with mid to late flowering time	This mix offers beautiful contrasts and refreshing colours. A blend of		
11215	Verver 'Perfect Match' ®	varying intensities. A remarkable mix that nowers for a long time.		
	Mixture with mid to late flowering time	A subtle combination of tulips and alliums where purple is used in varying intensities. A remarkable mix that flowers for a long time.		





This catalogue contains an index and an indication of flowering times. You can use this to quickly create a planting scheme based on flowering periods. Use to select the same flowering times to create special moment, or when depicting a logo or emblem or when choosing flower with a very long flowering period for use at a trade show.

### A few tips:

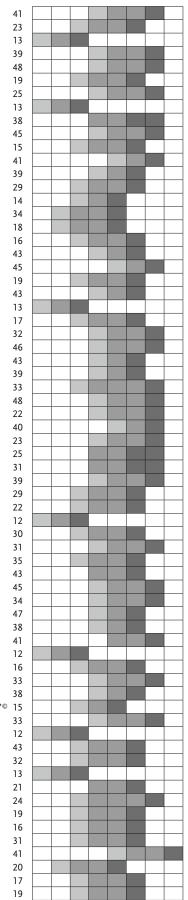
- 1 Are there multiple time zones in your country? The indicated flowering period is the average for your country.
- 2 The months are indicated by Roman numerals. Almost every month is listed twice. This refers to the first or second half of the month in order to make the scheme more specific.
- 3 Start planning early and reserve your bulbs immediately!

NDEX

MIXTURES

'Amabile'© 'Amazing Angélique'© 'Ameland'© 'Bavaria'© 'Black and White Towers'© 'Blue Frost'© 'Blühendes Heddesheim'© 'Borkum'© 'Bright Blossom'© 'Brown Sugar'© 'Caprices de Mars'© 'Caroline'© 'Cécaréa'© 'Cheappuccino'© 'Cinq Mousquetaires'© 'Copains de Jo Jo'© 'Couronnes Magiques'© 'Dark Treasure'© 'Dear Mother'© 'Double Fantasy'© 'Double Fountain'© 'Double Joy'© 'Early Glow'® 'Easter Joy'© 'Eleganza'© 'Eric's Creations'© 'Europa'© 'Fête de la Reine'© 'Fire and Ice'© 'Flamengo'© 'Flaming Premnitz'© 'Fringed Pastel'© 'Gaité Printanier'© 'Géraldine'® 'Gloria'© 'Guilherand-Granges'© 'Harmony'© 'Haute Montagne'© 'Heiloo'© 'Hello Yellow and Blue'© 'Isabelle'© 'Jacqueline'© 'Jasperina'© 'Killing me Softly'© 'Klenzepark Ingolstadt'© 'Lali'© 'Lexion'© 'Lilv Treat'© 'Limmen'© 'Londres'© 'Love Me Tender'© 'Magic Sensation'© 'Mescheder Frühlingszauber'© 15 'Mondorf-les-Bains'© 'Nature'© 'Nina's Traum'© 'Norre Katt'© 'Océanique'© 'Orange Bowl'© 'Orange Oracle'© 'Orange Touch'© 'Parfum des Vosges'© 'Parmentier'© 'Parviri'© 'Passion'© 'Peach Perfect'© 'Perfect Green Harmony'©

### PAGE FLOWERING SEASON



### 'Perfect Match'© 'Phares Atlantiques'© 'Pink Glow'© 'Pink Mist'© 'Pink Snowflakes'© 'Pleasure'© 'Prélude'© 'Premix Murillo'© 'Prima Ille-et-Vilaine'© 'Provençale'© 'Purple Haze'© 'Quilts'© 'Red Bowl'© 'Reflections'© 'Royal'© 'Saint Georges'® 'Scala'© 'Shooting Stars'© 'Simple Treat'© 'Singer'© 'So Special'© 'Soft Dreams'© 'Sorbet de Fruits Rouges'© 'Spectacle de Couleurs'© 'Spielzeugstadt Sonneberg'© 'Spring Fair'© 'Stars'© 'Stockholm'© 'Strong Bond'© 'Suave'© 'Sweet Pink'© 'Terschelling'© 'Texel'© 'Topaz'© 'Touche Douceur'® 'Trio Ciclo'© 'Tuti Fruti'© 'Victory'© 'Ville d'Auxerre'© 'Ville de Beauvais'© 'Ville de Belfort'© 'Ville de Billy-Berclau'© 'Ville de Blanquefort'© 'Ville de Bourg-en-Bresse'© 'Ville de Bourges'© 'Ville de Joinville'© 'Ville de Malakoff'© 'Ville de Riom'© 'Ville de Rochefort-sur-Mer'© 'Ville de Toulon'© 'Ville de Vélizy'© 'Ville d'Orchies'© 'Ville du Neubourg'© 'Violet Sky'© 'Vlieland'© 'Xanthic Stars'©

MIXTURES

### 48 15 15 44 40 47 45 30 35 21 31 40 20 33 31 33 19 24 21 28 28 30 24 25 23 28 44 46 23 41 44 14 13 32 42 18 35 20 21 35 29 46 17 21 18 35 29 22 46 29 45 23 34 39 14 15

PAGE FLOWERING SEASON

II III III IV IV V VI

### THE HAPPIES

'Happy Candy'® 'Happy Days'© 'Happy Dreams'® 'Happy Feeling'® 'Happy Sky'® 'Happy Sunny Love'®

9				
9				
9				
9				
9				
9				
9				



Diameter of bulbs (circumference in cm)



Height in cm



**Flowering periods** 

Diameter of flowers in cm



Type of foliage Dark-coloured



Type of foliage



ŶŧŶ

Striped Type of foliage

Marbled

Density of planting in m<sup>2</sup>: from bulb to bulb

Density of planting in m<sup>2</sup>: from bulbs to biennials

δ

Ŷ**.**\*



For cut flowers Highly recommended

For cut flowers

Recommended

Staking is advisable if the plant stands alone



Ì

Can be planted in a pot or container

Fragrance Lightly fragranced

Fragrance Heavily fragranced



Planting depth in cm

### **Our Stamps**



Machine planting A variety that can be planted with our planting machine.



**Highly recommended** A variety recommended by us



New Introduced this year











**Resistance to frost** Semi-hardy variety resistant up to 0 °C.

**Resistance to frost** Fairly hardy variety resistant up to -5 °C.





Soil humidity Prefers a very humid soil



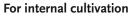




Prefers an extremely humid soil Requires an acidic soil



**Requires humus-bearing** soil





Exposure to the sun Prefers sun



Exposure to the sun Prefers partial shade



Exposure to the sun Prefers the shade



Attracts insects

# PICTOGRAPHS

Naturalising Flowers for several years

Naturalising Natural proliferation

**Planting depth** Tip of the bulb to soil level







Prefers a well-drained soil







Soil humidity



Ø





Verver Export Hasselaarsweg 30 1704 DX Heerhugowaard The Netherlands Phone: 00 31 72 505 1481 Fax: 00 31 72 505 3777 E-mail: info@ververexport.nl Internet: www.ververexport.nl



The highest flower bulb sizes

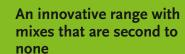


Unquestionably TOP quality flower bulbs



We keep our promises





A visit at the time of

**Best value for money** 

flowering



Technical advice



1 2

3 4

Three free samples

by area of the town

**Re-delivery within** 

48 hours if necessary

Preparation of your order



Our website, guiding you through the selection process



Delivery in non-returnable plastic crates



An advisor is always at your side

We have found that our customers, by the numbers that are increasing year by year, have chosen to focus on Verver Export's 'values'.



Our Flower Shows

This is your key to successful spring and summertime blooms! Demand nothing less...